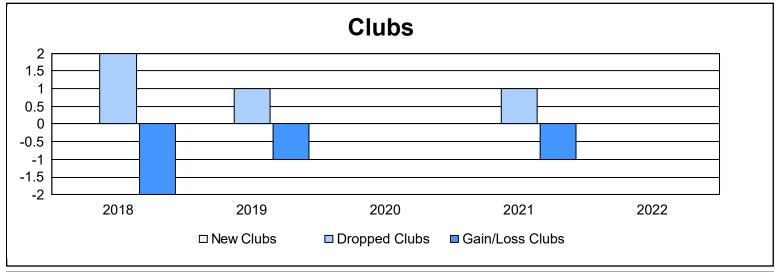
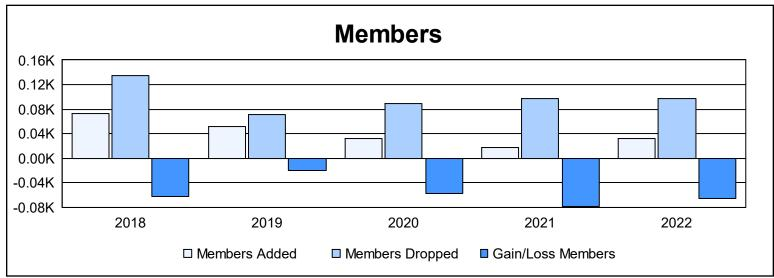
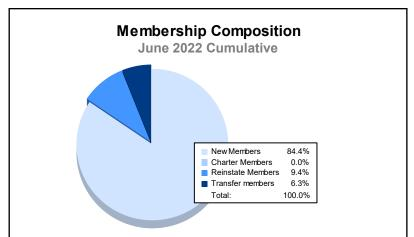
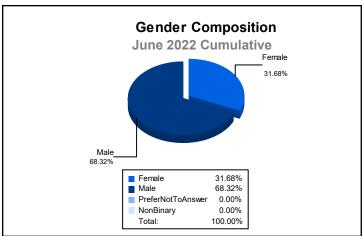
District U 4 As of June 2022 Cumulative

Year	New Clubs	Dropped Clubs	Gain/ Loss Clubs	New Members	Charter Members	Reinstate Members	Transfer Members	Total Member Added	Total Members Dropped	Gain/ Loss Members
2017-2018	0	2	-2	45	2	23	2	72	135	-63
2018-2019	0	1	-1	47	0	3	1	51	71	-20
2019-2020	0	0	0	25	0	5	2	32	89	-57
2020-2021	0	1	-1	16	0	2	0	18	97	-79
2021-2022	0	0	0	27	0	3	2	32	98	-66
Average	0	1	-1	32	0	7	1	41	98	-57









MBR0065 Page 2 of 2 6/8/2023 7:56:17AM